



Prof. Dr. Elli Angelopoulou

Pattern Recognition Lab (Computer Science 5)
University of Erlangen-Nuremberg

Optical Flow








The direction of the optical flow vectors is color coded as shown on this sphere.

Tracking Specific Objects





Tracking with Kalman Filter





New Paradigm



- The image brightness equation does not explicitly incorporate previous knowledge.
- For example, based on what has been observed so far can we predict where the moving object will most probably be in the next frame?
- Such a method would work better:
 - If we observe the scene for more than 2 or 3 frames.
 - There are specific objects or regions whose motion is analyzed instead of estimating the motion of every pixel that has changed.
- Tracking: the pursuit (of a person or animal) by following tracks or marks they left behind.
- Tracking in computer vision: following the motion of a particular object (or objects). It often involves predicting where the object(s) will appear in the next frame, based on what has been observed up to the current frame.

Dynamic System



- Motion is now analyzed in the context of a dynamic system.
- Typical attributes of such a system are:
- We are dealing with a system that is changing over time, i.e. a dynamic system.
- 2. We have sensors observing the dynamic scene. The **measurements** of compute from them are **noisy**.
- 3. There is an **uncertainty** about how the system is changing. In other words we have an uncertain model of the system's dynamics.
- 4. We want to produce the best possible estimates of what is moving in which direction and at what speed. We want **optimal estimates** of the state of a dynamic system.

Optimality



- Our goal is to obtain optimal motion estimates.
- How do we know that our estimates are good approximations of what is really happening?
- Common method: Our estimates should come as close as possible to the real motion. The difference between the true and the estimated values should be as close to zero as possible.
- Soooo... out of all the possible solutions we want the one that minimizes the mean of the squared error.
- The idea of minimizing the mean squared error is not new. It has its roots as far back as Gauss (1795).
- R.E. Kalman introduced in 1960 an efficient recursive solution to the least-squares error for discrete-data linear problems.

Rudolf Kalman





- Draper Prize by National Academy of Engineering 2008
- National Medal of Science on October 7th, 2009.

Kalman Filter



- His solution, known as Kalman filter is a set of mathematical equations that provides an efficient recursive, solution to the least-squares method.
- It explicitly encompasses noise and uncertainty.
- Originally, Kalman filtering was designed as an optimal Bayesian technique to estimate state variables at time t based on:
 - the previous state of the variables, i.e. at time t-1
 - indirect and noisy measurements at time t
 - known statistical correlations between variables and time.
- Kalman filtering can also be used to estimate variables in a static (i.e. time-independent) system, if the system is appropriately modeled.

Kalman Filter Popularity



- Since its introduction in 1960, Kalman filtering (KF) has become a classical tool of optimal estimation theory and has been applied in areas as diverse as:
 - aerospace,
 - marine navigation,
 - nuclear power plant instrumentation,
 - demographic modeling,
 - manufacturing,
 - ...
- Why did this method become so popular?
- The KF method is very powerful in several aspects:
 - it supports estimations of past, present, and even future states,
 - it can do so even when the precise nature of the modeled system is unknown.

Dynamic System Formulation



- We will view the problem in its more general formulation.
- Consider motion as a problem where we have to estimate the values of the variables of some dynamic system.
- A dynamic system is often described via:
- lacksquare a state vector \vec{x} , also known as the state,
- a set of equations called the system model, which captures the evolution of the state vectors over time.

State Vector



- The state vector x is a time-dependent vector $\vec{x}(t) \in R^n$.
- The elements of the vector are variables of the dynamic system.

$$\vec{x}(t) = (q_1(t), q_2(t), \dots, q_n(t))$$

- In case of motion, $\vec{x}(t) = (v_x(t), v_y(t))$.
- How big is n? As big as necessary in order to capture all the dynamic properties of the system.
- **Example 1:** 3D motion $\vec{x}(t) = (v_x(t), v_y(t), v_z(t))$
- Example2: multiple moving objects, e.g. four objects moving on a plane (2D motion).

$$\vec{x}(t) = (\vec{x}_1(t), \vec{x}_2(t), \vec{x}_3(t), \vec{x}_4(t))$$

$$= (v_{1x}(t), v_{1y}(t), v_{2x}(t), v_{2y}(t), v_{3x}(t), v_{3y}(t), v_{4x}(t), v_{4y}(t))$$

Time



Assume that we observe the system at discrete, equally spaced time intervals so that:

$$t_k = t_0 + k\delta t$$

where $k = 0,1,...$ and δt is the sampling interval

- lacksquare For simplicity $ec{x}(t_k)$ is denoted as $ec{x}_k$.
- Assumption: δt is small enough to capture the dynamics of the system. In other words, the system does not change much between consecutive time instants, i.e. during δt .

System Model



- Key Assumption: The system is linear. That means that the relationship between consecutive state-changes is linear.
- Then the system model can be written as:

$$\vec{x}_{k} = \mathbf{\Phi}_{k-1} \vec{x}_{k-1} + \vec{w}_{k-1}$$

- \vec{w}_{k-1} is a vector describing the **random process noise**.
- Φ_{k-1} is the **state transition matrix** that captures the relationship between the current state k and the previous state k-1 in the absence of noise.
- $lackbox{\Phi}_{k-1}$ is an $n \times n$ matrix, \vec{w}_{k-1} is an n-dimensional vector.
- The formulation so far does not consider the fact that we can have observations of the system.

Measurements



- At any time t_k , we have a vector $\vec{z}_k \subseteq R^m$ of measurements of the system.
- Due to imperfections (e.g. noise) in our sensors, there is uncertainty in our measurements.
- The vector $\vec{\mu}_k$ describes the uncertainty associated with each measurement \vec{z}_k .
- The relationship between the true system state \vec{x}_k and our measurements is given by the following equation:

$$\vec{z}_k = \mathbf{H}_k \vec{x}_k + \vec{\mu}_k$$

- \mathbf{H}_k is the **measurement matrix** that captures the relationship between our measurements and the real system variables in the absence of noise. It is an $m \times n$ matrix.
- $\vec{\mu}_k$ is an *m*-dimensional vector known as the **measurement**

Noise



- There are two types of noise:
 - Process noise \vec{w}_k
 - Measurement noise $\vec{\mu}_k$
- In Kalman filtering both types of noise are assumed to be white, zero-mean Gaussians.
- As such they are described by their corresponding covariance matrices:
 - Process noise covariance \mathbf{Q}_k
 - Measurement noise covariance \mathbf{R}_{k}

Notations



State variable \vec{x}_k

lacktrians State transition matrix $oldsymbol{\Phi}_{k}$

 \blacksquare Process noise \vec{w}

Process noise covariance
Q

lacktriangle Measurement $ec{z}_k$

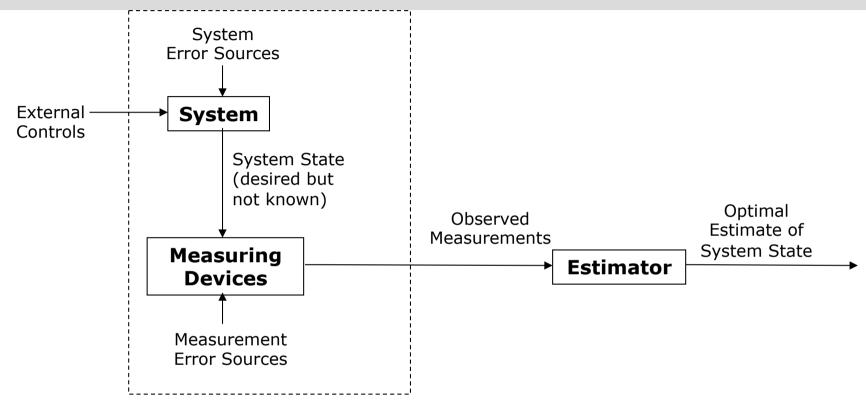
lacktriangle Measurement matrix \mathbf{H}_{k}

lacksquare Measurement noise μ_{i}

lacktriangle Measurement noise covariance \mathbf{R}_k

The Problem





- So far we have setup our variables and equations to describe a linear dynamic system that is measured by some sensors.
- Goal: Compute the best estimate of the system state $\hat{\vec{x}}_k$ at time t_k given the previous state estimate $\hat{\vec{x}}_{k-1}$ and the current measurements $\vec{\mathcal{Z}}_k$.

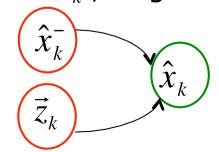
KF Idea



- An estimate of $\hat{\vec{x}}_k$ (\hat{x}_k) is obtained from $\hat{\vec{x}}_{k-1}$ (\hat{x}_{k-1}) and \vec{z}_k in a 2-step process:
- 1. First, obtain an intermediate estimate, \hat{x}_k^- , based on the previous estimates, but *without* using the newest measurements \vec{z}_k .

$$\hat{x}_k^- = \mathbf{\Phi}_{k-1} \hat{x}_{k-1}$$

- It is called the prediction step. It predicts what the state variable should be based purely on our model.
- 2. Use the intermediate estimate \hat{x}_k^- and combine it with the newest measurements \vec{z}_k , to get \hat{x}_k .



KF Idea - continued



- This 2-step process is performed as a series of 4 (or 5) recursive equations.
- The 4 (or 5) Kalman Filter equations are characterized by:
- 1. The state covariance matrix P_k . It is the covariance matrix of the estimate \hat{x}_k . It is also known as the **covariance of the estimates**. It is a measurement of the uncertainty in \hat{x}_k .
- 2. The state covariance matrix \mathbf{P}_k^- . It is the covariance matrix of the estimate \hat{x}_k^- . It is also known as the **covariance of the prediction error**. It is a measurement of the uncertainty in \hat{x}_k^- .
- 3. The gain matrix \mathbf{K}_k . It expresses the relative importance of the prediction \hat{x}_k^- and the measurement \vec{z}_k .

Notations - so far



lacksquare State variable \vec{x}_k

lacksquare State transition matrix $oldsymbol{\Phi}_{\!\scriptscriptstyle R}$

lacktriangleq Process noise \vec{w}_k

lacksquare Process noise covariance \mathbf{Q}_k

lacktriangle Measurement $ec{z}_k$

lacktriangle Measurement matrix \mathbf{H}_k

lacktriangle Measurement noise $\vec{\mu}_i$

lacksquare Measurement noise covariance ${f R}_k$

Notations for KF equations



| \Box | . ! _ ! _ | _ |
|--------------|-------------------------|---|
| STATE | variab | |
| | variab | |

State transition matrix

Process noise

Process noise covariance

Covariance of the estimates

Covariance of the prediction

Gain Matrix

Measurement

Measurement matrix

Measurement noise

Measurement noise covariance

 \vec{x}_k

 $\mathbf{\Phi}_{k}$

 \vec{w}_k

 \mathbf{Q}_k

 \mathbf{P}_{k}

 \mathbf{P}_{k}^{-}

 \mathbf{K}_{k}

 \vec{z}_k

 \mathbf{H}_{k}

 $\vec{\mu}_k$

 \mathbf{R}_{k}

Kalman Filter



Prediction equations

$$\hat{x}_{k}^{-} = \mathbf{\Phi}_{k-1} \hat{x}_{k-1}$$

$$\mathbf{P}_{k}^{-} = \mathbf{\Phi}_{k-1} \mathbf{P}_{k-1} \mathbf{\Phi}_{k-1}^{T} + \mathbf{Q}_{k}$$

 Project state and covariance estimates forward in time Update equations

$$\mathbf{K}_{k} = \mathbf{P}_{k}^{-} \mathbf{H}_{k}^{T} (\mathbf{H}_{k} \mathbf{P}_{k}^{-} \mathbf{H}_{k}^{T} + \mathbf{R}_{k})^{-1}$$

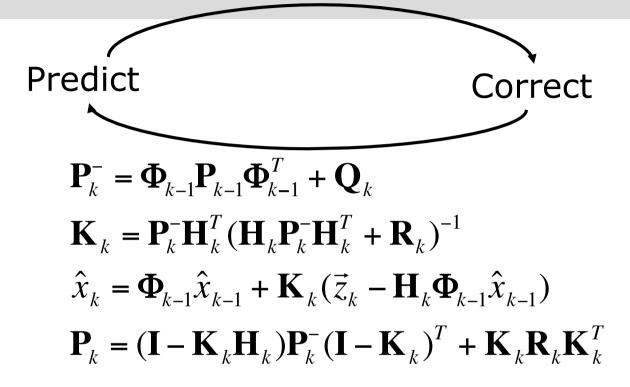
$$\hat{x}_{k} = \hat{x}_{k}^{-} + \mathbf{K}_{k} (\vec{z}_{k} - \mathbf{H}_{k} \hat{x}_{k}^{-})$$

$$\mathbf{P}_{k} = (\mathbf{I} - \mathbf{K}_{k} \mathbf{H}_{k}) \mathbf{P}_{k}^{-} (\mathbf{I} - \mathbf{K}_{k})^{T} + \mathbf{K}_{k} \mathbf{R}_{k} \mathbf{K}_{k}^{T}$$

- Compute Kalman gain K
- Include the measurement
- Compute a posteriori estimate
- Compute a posteriori covariance of the estimate

Kalman Filter Equations





$$\Phi_{k-1}\hat{x}_{k-1}$$
 is the prediction

$$\vec{z}_k - \mathbf{H}_k \mathbf{\Phi}_{k-1} \hat{x}_{k-1}$$
 is the innovation

$$\hat{x}_{k} = \Phi_{k-1}\hat{x}_{k-1} + \mathbf{K}_{k}(\vec{z}_{k} - \mathbf{H}_{k}\Phi_{k-1}\hat{x}_{k-1})$$
 is the update

KF Remarks



If the measurement noise is much greater than the process noise,

$$\mathbf{R}_k >> \mathbf{Q}_k$$

 \mathbf{K}_k will be small (that is, we won't give much credence to the measurement).

If the measurement noise is much smaller than the process noise,

$$\mathbf{R}_k << \mathbf{Q}_k$$

 \mathbf{K}_k will be large (that is, we don't trust our model too much).

- lacksquare The method assumes initial estimates of ${f P}_{\! 0}$ and $\hat{x}_{\! 0}$.
- Typically, the entries in P_0 are set to arbitrary high values. We set P_0 to arbitrarily high values because we don't trust our initial estimates. Hence, the estimate error is expected to be high.
- For $\hat{\chi}_0$, if we have some data, we use it, otherwise we set that, too, to arbitrary values.

Filter Parameters and Tuning



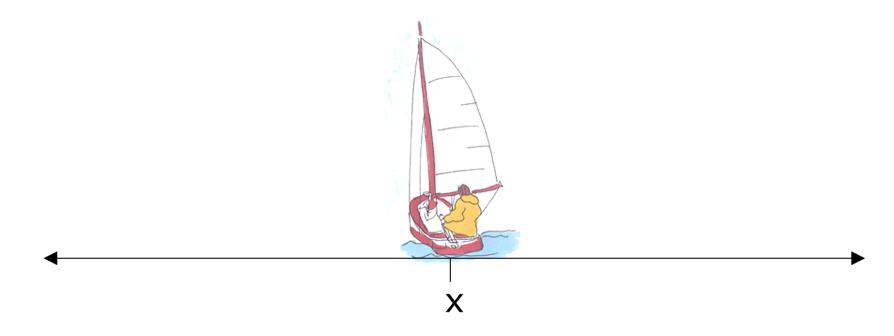
- Most of the times we assume stable R_k and Q_k over time.
- R: measurement noise covariance can be measured a priori. If we know our sensor we can analyze its noise behavior. Similarly, we can estimate the accuracy of our algorithm that extracts the neasurement from the sensed data.
- Q: process noise covariance. Can not be measured, because we can not directly observe the process we are measuring. If we choose Q large enough (lots of uncertainty), a poor process model can still produce acceptable results.
- Parameter tuning: We can increase filter performance by tuning the parameters R and Q.

Filter Parameters and Tuning



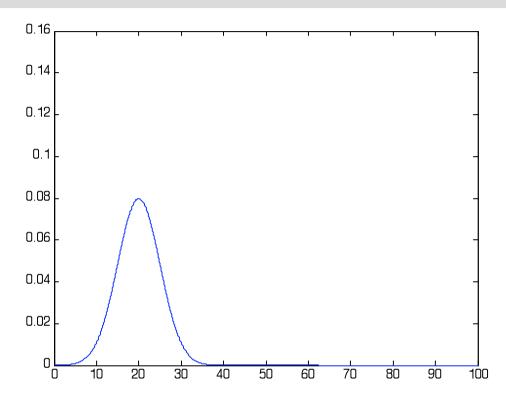
- If we measure directly what we are trying to predict, then we can set H to the identity matrix I.
- If R and Q are constant, the estimation error covariance P_k and the Kalman gain K_k will stabilize quickly and stay constant. In this case, P_k and K_k can be precomputed.





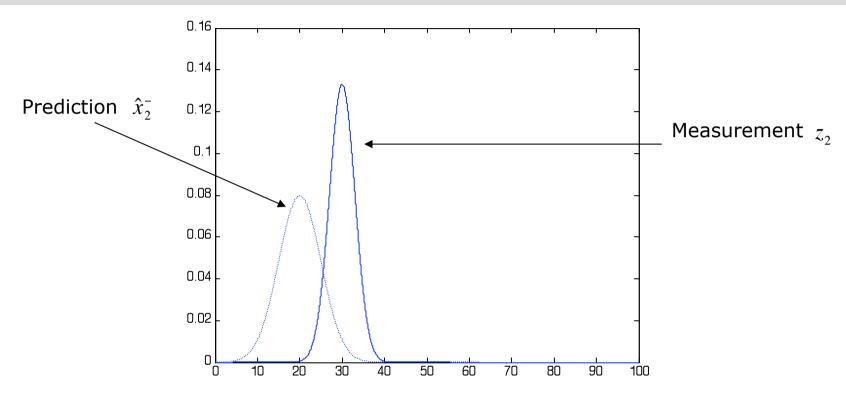
- Lost on the 1-dimensional line
- Position x(t)
- Assume Gaussian distributed measurements





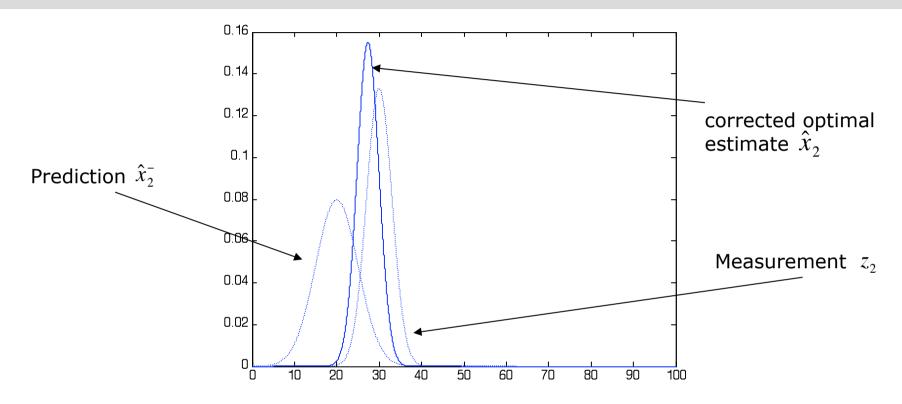
- GPS (or sextant) measurement at t_1 : Mean = z_1 and Variance = σ_{z1}
- Optimal estimate of position is: $\hat{x}(t_1) = z_1$
- Variance of error in estimate: $\sigma_x^2(t_1) = \sigma_{z_1}^2$
- If the boat stays in the same position at time t_2 , then then the <u>Predicted</u> position is $\hat{x}_2^- = z_1$





- So we have the prediction \hat{x}_2^-
- GPS Measurement at t_2 : Mean = z_2 and Variance = σ_{z_2}
- ullet Need to <u>correct</u> the prediction due to measurement to get \hat{x}_2
- Closer to more trusted measurement linear interpolation?





- The corrected mean is the new optimal estimate of position \hat{x}_2
- The variance of the new estimate is smaller than either of the previous two variances.



So far:

We made a prediction based on previous data: \hat{x}_k^- , σ^-

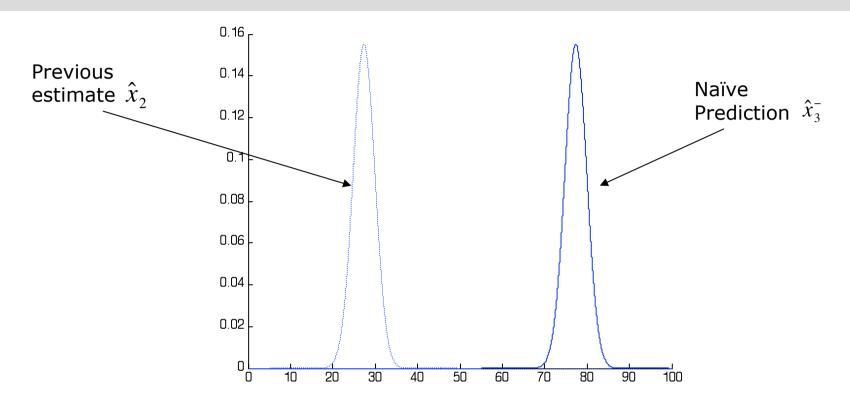
Took a measurement: z_k , σ_z

Combined our prediction and our measurement to get a new optimal estimate and its variance

$$\hat{x}_k = \hat{x}_k^- + K(z_k - \hat{x}_k^-)$$

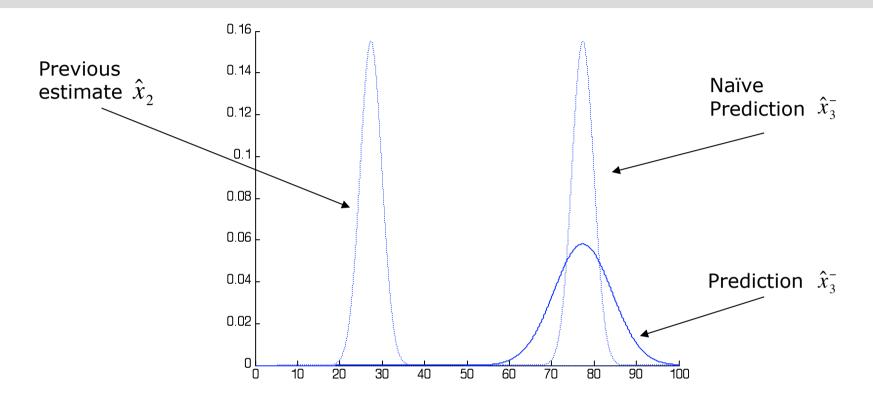
$$\sigma_k = \sigma^- (1 - K) + K\sigma_z$$





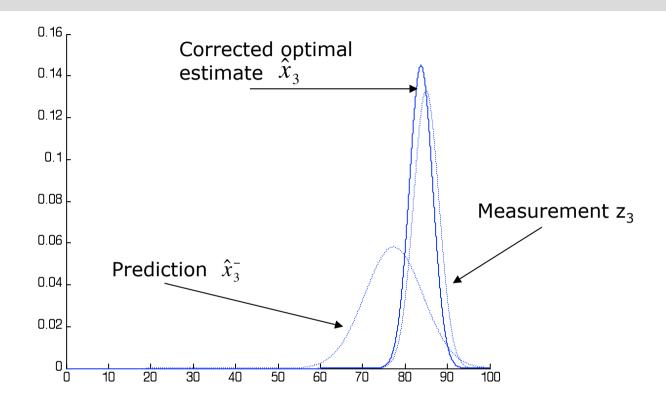
- At time t₃, boat moves with velocity v=dx/dt
- Naïve approach: Shift probability to the right, according to the speed of the boat, to predict its position.
- This would work if we knew the velocity exactly, i.e. we had a perfect model.





- Better to assume imperfect model by adding Gaussian noise.
- v= dx/dt +/- w
- The distribution for prediction not only moves according to the speed of the boat but also spreads out.





- Take another GPS (sextant) measurement at t_3 : Mean = z_3 and Variance = σ_{z3}
- Correct the prediction by linearly interpolating the pure prediction with the measurement.



So what have we done?

We made a prediction based on previous data:

$$\hat{\boldsymbol{x}}_{k}^{-} = \boldsymbol{\Phi}_{k-1} \hat{\boldsymbol{x}}_{k-1}$$

$$\boldsymbol{P}_{k}^{-} = \boldsymbol{\Phi}_{k-1} \boldsymbol{P}_{k-1} \boldsymbol{\Phi}_{k-1}^{T} + \boldsymbol{Q}_{k}$$

Took a measurement: \vec{z}_k , \mathbf{R}_k



Combined our prediction and our measurement to get a new optimal estimate and its variance:

$$\mathbf{K}_{k} = \mathbf{P}_{k}^{-} \mathbf{H}_{k}^{T} (\mathbf{H}_{k} \mathbf{P}_{k}^{-} \mathbf{H}_{k}^{T} + \mathbf{R}_{k})^{-1}$$

$$\hat{x}_{k} = \hat{x}_{k}^{-} + \mathbf{K}_{k} (\vec{z}_{k} - \mathbf{H}_{k} \hat{x}_{k}^{-})$$

$$\mathbf{P}_{k} = (\mathbf{I} - \mathbf{K}_{k} \mathbf{H}_{k}) \mathbf{P}_{k}^{-} (\mathbf{I} - \mathbf{K}_{k})^{T} + \mathbf{K}_{k} \mathbf{R}_{k} \mathbf{K}_{k}^{T}$$

Optimality of Kalman Filter



- It can be proven that for a linear system under white zeromean Gaussian noise, Kalman filtering gives an optimal solution. (Optimal in the statistical sense, i.e. the most probable estimate.)
- Even if the noise in not Gaussian, KF provably is the best linear unbiased filter.
- A Kalman filter computes the optimal \hat{x}_k state estimate, as the maximum probability density of x_k given the past estimates, the past measurements and the current measurement.

$$\hat{x}_k = \max_{\vec{x}_k} p(\vec{x}_k | \vec{x}_1, \vec{x}_2, \dots, \vec{x}_{k-1}, \vec{z}_1, \vec{z}_2, \dots, \vec{z}_{k-1}, \vec{z}_k)$$

Optimality of Kalman Filter - continued



The probability density function is assumed to be Gaussian so its max. coincides with its mean.

$$p(\vec{x}_k | \vec{x}_1, \vec{x}_2, ..., \vec{x}_{k-1}, \vec{z}_1, \vec{z}_2, ..., \vec{z}_{k-1}, \vec{z}_k) \sim \mathcal{N}(\vec{x}_k, \mathbf{P}_k)$$

In reality, the true state lies with a probability c^2 within an ellipse centered at \hat{x}_k , where the ellipse is given by


$$(x_k - \hat{x}_k) \mathbf{P}_k^{-1} (x_k - \hat{x}_k)^T \le c^2$$

- The axes of the ellipse are the eigenvectors of \mathbf{P}_k .
- The true state lies with probability c^2 inside the covariance ellipse of \hat{x}_k .
- In tracking features we use the uncertainty ellipses to reduce the search space for locating a feature in the next frame.

Elli Angelopoulou

Tracking Example – no Noise






- Synthetic data without any added noise.
- True ball position shown with star. The estimated position shown with circles.
- Notice the estimate overshoots the "floor" and then overcompensates before settling down.

Tracking Example - Added Noise






- Synthetic data with and without any added noise (Added 10% noise).
- Ideal ball position in +. Noisy ball data in x. Estimated position in o.
- The overshoot is still present. At the more linear parts of the motion KF compensates for the presence of noise.

Multiple Tracking Example - No Noise






- Synthetic data without any added noise.
- Ideal ball position in +. Estimated position in o.
- Two filters end up getting associated with one set of measurements leaving another set abandoned.

Multiple Tracking Example – Little Noise



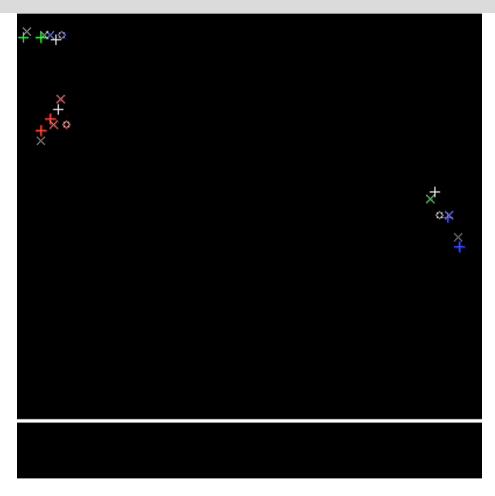


- Synthetic data with added noise of a factor of 5.
- Ideal ball position in +. Noisy ball data in x. Estimated position in o.

The tracking still works best on the more linear parts of the motion.

Multiple Tracking Example - More Noise





- Synthetic data with added noise of a factor of 5.
- Ideal ball position in +. Noisy ball data in x. Estimated position in o.

Notice that a different ball gets abandoned.

Challenges of Kalman Filter



- We have assumed that the system is linear. What if it is nonlinear?
- What if the measurement noise and process noise are:
 - not Gaussian,
 - not zero-mean,
 - not independent of each other?
- What if the statistics (for example, the covariance matrix) of the noise is not known?
- Matrix calculations can impose a large computational burden for high-dimensional systems. Is there a way to approximate the Kalman filter for large systems, in order to reduce the computational load while still approaching the theoretical optimum of the Kalman filter?

Kalman Filter: Good or Bad?



- Kalman Filtering is highly efficient. It has a polynomial time complexity, $O(m^{2.376} + n^2)$.
- It is optimal for linear Gaussian systems.
- Many systems exhibit Gaussian noise. It is a widely-used assumption.
- Most robotic systems and human motion are non-linear.

Extended Kalman Filter



Suppose the state-evolution and measurement equations are non-linear but still differentiable:

$$\hat{x}_k = f(\hat{x}_{k-1}) + \vec{w}_{k-1}$$

$$\vec{z}_k = h(\hat{x}_k) + \vec{\mu}_k$$

- The process noise w follows a zero-mean Gaussian distribution with covariance matrix Q.
- The measurement noise μ follows a zero-mean Gaussian distribution with covariance matrix **R**.
- Function *f* can be used to compute the predicted state from the previous estimate.
- Function *h* can be used to compute the predicted measurement from the predicted state.
- However, f and h can not be directly applied on the covariance.
 We need a linear approximation of f and h which we get through the Jacobian matrix.

Jacobian Matrix



■ For a scalar function y=f(x),

$$\Delta y = f'(x)\Delta x$$

For a vector function $\mathbf{y} = f(\mathbf{x})$,

$$\Delta \mathbf{y} = \mathbf{J} \Delta \mathbf{x} = \begin{bmatrix} \Delta y_1 \\ \vdots \\ \Delta y_n \end{bmatrix} = \begin{bmatrix} \frac{\partial f_1}{\partial x_1}(\mathbf{x}) & \cdots & \frac{\partial f_1}{\partial x_n}(\mathbf{x}) \\ \vdots & \ddots & \vdots \\ \frac{\partial f_n}{\partial x_1}(\mathbf{x}) & \cdots & \frac{\partial f_n}{\partial x_n}(\mathbf{x}) \end{bmatrix} \cdot \begin{bmatrix} \Delta x_1 \\ \vdots \\ \Delta x_n \end{bmatrix}$$

Linearize using the Jacobian



Let Φ be the Jacobian of f with respect to \mathbf{x} .

$$\mathbf{\Phi}_{ij} = \frac{\partial f_i}{\partial x_j} (\mathbf{x}_{k-1})$$

Let **H** be the Jacobian of h with respect to **x**.

$$\mathbf{H}_{ij} = \frac{\partial h_i}{\partial x_j}(\mathbf{x}_k)$$

Then the Kalman Filter equations are almost the same as before.

EKF Equations



Predictor step: $\hat{x}_k^- = f(\hat{x}_{k-1})$ $\mathbf{P}_k^- = \mathbf{\Phi}_{k-1} \mathbf{P}_{k-1} \mathbf{\Phi}_{k-1}^T + \mathbf{Q}_k$

- Kalman gain: $\mathbf{K}_k = \mathbf{P}_k^{-} \mathbf{H}_k^T (\mathbf{H}_k \mathbf{P}_k^{-} \mathbf{H}_k^T + \mathbf{R}_k)^{-1}$
- Corrector step: $\hat{x}_k = \hat{x}_k^- + \mathbf{K}_k(\vec{z}_k h(\hat{x}_k^-))$ $\mathbf{P}_k = (\mathbf{I} - \mathbf{K}_k \mathbf{H}_k) \mathbf{P}_k^- (\mathbf{I} - \mathbf{K}_k)^T + \mathbf{K}_k \mathbf{R}_k \mathbf{K}_k^T$

Remarks on EKF



- It is still highly efficient. Similar time complexity as Kalman Filter.
- EKF does not recover optimal estimates.
- May not converge if the system is significantly nonlinear.
- Computing the Jacobian can be complex.
- Still works well, even when the assumptions are violated.
- Next version for handling non-linearities: Unscented Kalman Filter.

Unscented Kalman Filtering



- EKF uses the 1st term of the Taylor series expansion.
- UKF uses the 1st two terms of the Taylor series expansion.
- UKF bases its computations on a subset of points. It uses a deterministic sampling technique known as the unscented transform to pick a minimal set of sample points (called sigma points) around the mean.
- The sigma points are propagate through non-linear functions and are used to obtain the mean and covariance of the estimate.
- UKF uses no Jacobians.
- It is still non-optimal.

More Kalman Filter Challenges



- What if, rather minimizing the "average" estimation error, we desire to minimize the "worst case" estimation error? This is known as the minimax or H-infinity estimation problem.
- What if, rather than estimating the state of a system as measurements are made, we already have all the measurements and we want to reconstruct a time history of the state? Can we do better than a Kalman filter? It would seem that we could since we have more information available (that is, we have future measurements) to estimate the state at a given time. This is called the *smoothing problem*.

Image Sources



- 1. The optical flow demo is courtesy of T. Brox http://www.cs.berkeley.edu/~brox/videos/index.html
- 2. The tracking ball movies are courtesy of T. Petrie http://www.marcad.com/cs584/Tracking.html
- 3. The person tracking example is courtesy of TUM http://www.mmk.ei.tum.de/demo/tracking/track3.gif
- 4. The conceptual overview slides were adapted from the presentation of M. Williams, http://users.cecs.anu.edu.au/~hartley/Vision-Reading-Course/Kalman-filters.ppt
- 5. The layout of a few slides was inspired by the slides of D. Hall http://www-prima.inrialpes.fr/perso/Hall/Courses/FAI05/Session7.ppt
- 6. The material on Extended Kalman filters is courtesy of B. Kuipers http://userweb.cs.utexas.edu/~pstone/Courses/395Tfall05/resources/week11-ben-kalman.ppt